


MONTHLY MEMBERSHIP PROGRESS REPORT

District 1 H

Results as of: 3/31/2016

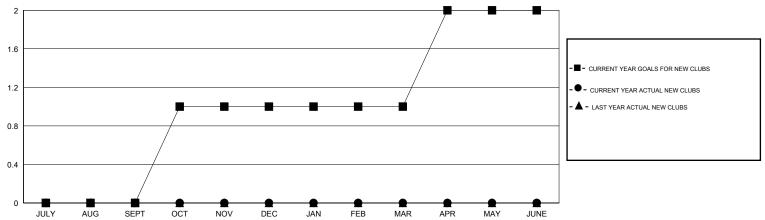
 $\mathsf{GMT}\;\mathsf{CA}\;1$



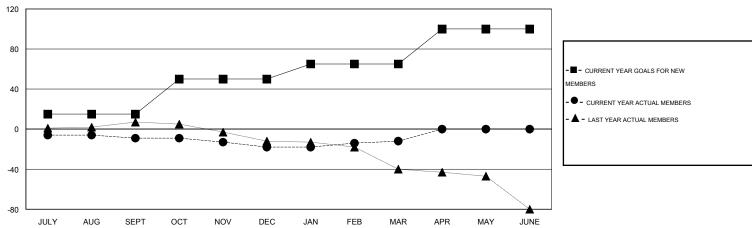
ILLINOIS		
----------	--	--

		Clubs					Members		
RESULTS FOR 2015-2016					RESU	JLTS FOR 2015-2016			
QUARTER	NEW CLUB GOAL	NEW CLUBS	DROPPED CLUBS	NET GAIN/LOSS	QUARTER	NEW MEMBER GOAL	CHARTER AND NEW MEMBERS ADDED	DROPPED MEMBERS	NET GAIN/LOSS
JULY/AUG/SEPT	0	0	0	0	JULY/AUG/SEPT	15	21	30	-9
OCT/NOV/DEC JAN/FEB/MAR	0	0 0	0	0	OCT/NOV/DEC JAN/FEB/MAR	35 15	13 30	22 24	-9 6
APR/MAY/JUNE	1	0	0	0	APR/MAY/JUNE	35	0	0	0

GOALS AND ACTUAL NEW CLUBS CUMULATIVE



GOALS AND ACTUAL MEMBERS CUMULATIVE



DROPPED CLUBS: 0 DROPPED MEMBERS		24 CLUBS OF 42 ADDED 1 OR MORE NEW MEMBERS	GENDER DISTRIBUTION MALE 899 (78.72%) FEMALE 243 (21.28%)		
DECEASED CLUB CANCELLED OTHER	15 0 61	CLICK HERE FOR HEALTH ASSESSMENT DATA	FAMILY UNIT MEMBERS HEAD OF HOUSEHOLD		139 68
TOTAL	76		NON-HEAD OF HOUSEHOLD)	71